TRIAX SERIES

The Triax Series, designed by Robert/Bemard Associates, incorporates crisp details and flexible modularity that addresses both contemporary and transitional environments. The combination of Anigré veneers and Maple solids provide a strong design statement, as well as elegant durability. Six Taylor finishes allow Triax to complement any interior specification.

Veneers

Hand selected, book-matched, Anigré veneer is meticulously prepared and laid up onto the highest quality substrate in Taylor Desk's own Panel Department. All panels are produced using three-ply balanced construction to discourage warping.

Tops

All Triax tops are constructed using a three-ply balanced construction. The 1"thick Anigré veneered tops are edged with solid White Maple, which is beveled to form the distinctive Triax design.

End Panels and Modesty Panels

End Panels are manufactured with $1\frac{1}{4}$ " thick three-ply balanced construction and solid lumber bottom strips, which provide a strong base for the adjustable leveling glides. All desk modesty and credenza backs are $\frac{3}{4}$ " thick, balanced construction, full height panels with meticulously book matched veneers.

Drawers

All drawers are constructed as a four-sided box, using finger joint dovetailing. This technique ensures superior structural integrity and easy drawer front replacement. Drawer fronts are attached to the four-sided box and have vertically matched veneer over the entire set, ensuring each pedestal has a consistent appearance.

Each drawer front is individually banded with solid Maple that is shaped to complement the overall Triax style. Seven-ply laminated Maple is used for all drawer sides. Maple veneered bottoms are ½" thick and grooved into drawers on all sides. Drawer interiors are UV-lacquered for a smooth, durable finish.

Drawer Hardware

Exclusively designed Triax hardware is standard in solid cast metal with a matte black, baked epoxy coat, which provides an elegant look and many years of flawless service.

Drawer Suspensions

File drawers utilize full extension, progressive action ball bearing Accuride® suspensions. The full extension slides offer maximum filing capacity. Box drawers utilize ball bearing Accuride® suspensions with $\frac{3}{4}$ extension.

Filing Capabilities

All Triax drawers are legal width. All file drawers are equipped with extruded aluminum hardware that can be easily configured to accept either letter or legal size filing.

Locks

Locks are standard on all desk pedestals and lateral file units. Locks are also available on other pedestals and storage units as an option. Lateral file locks utilize an anti-tilt device for user safety. Removable lock cylinders provide for keying alike or re-keying in the field, which offers flexibility and security even when users change. When ordering furniture, list product by office and tag accordingly. Failure to assign and tag may result in random keynumber assignments.

Adjustable Glides

Polymer glides with a threaded metal stem and "T" nuts, which are set in solid lumber, allow a 1" adjustment to accommodate uneven floors. Proper leveling is essential to the alignment and function of doors and drawers. Improperly leveled units may result in misaligned doors and drawers and may impair locking mechanisms or other functional hardware.

Standard Finishes

Taylor Desk features a high quality, catalyzed lacquer finish, resulting in a beautiful satin sheen surface. Triax Series is standard with a semi-filled finish. Careful attention is paid to the staining and shading process, however, due to the inherit varied characteristics of wood, certain variations will occur, thus emphasizing the natural beauty of real wood. The finish samples provided by Taylor Desk represent the average color of the finish. Finishes may vary due to variations in wood grain, texture, and density. Taylor Desk cannot accept responsibility for the finish to remain true over a period of time. Standard Triax Series finishes are:

CLA	Clear on Anigré	LWL	Light Walnut on Anigré
COA	Cherry on Anigré	MHL	Mahogany on Anigré
AMB	Amber on Anigré	ESP	Espresso on Anigré
RCL	Royal Cherry on Anigré	SWK	Smoke on Anigré

When ordering additional product for an existing installation, please submit a finish sample (i.e., drawer front) with your order since aging and mellowing of wood finishes occurs overtime.

Special Finishes

Taylor Desk products are available with special finishes to commercially match **the color** of existing woodwork, architectural details, or other special conditions. Taylor Desk, however, cannot match the unique grain pattern of a particular species of wood. Submit a finish sample to be matched to the Taylor Desk Customer Service Department. Acounter sample will be developed and returned for approval. Production will begin upon receipt of written approval of the sample.

Special finish orders are not cancelable. A one time, per color formulation charge of \$200 net, plus an upcharge per order, will be determined based upon complexity of the finish. If special finish orders involve both Taylor Desk and Taylor Chair, both Customer Service Departments should be notified to ensure proper coordination. Orders for discontinued finishes will be treated as special finishes and are subject to all special finish charges. Once a special finish has been formulated, it will be assigned a special finish number. To avoid another formulation charge, please be sure to specify this special finish number on future orders.

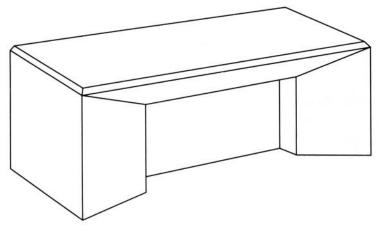
Finish Care and Protection

Taylor's catalyzed lacquer finishes should be maintained regularly by dusting with a soft, damp cloth. Polishing is not recommended more than 4-5 times per year and only with a high quality, non-silicone product.

Fine wood furniture should not be exposed to strong sunlight, heat outlets, open windows, or dampness. These environments may cause premature fading or warpage. When spills occur, they should be blotted up as quickly as possible. Avoid placing damp objects and hot items on surfaces without coasters. Consideration should be given to the use of synthetic or plastic pads which may cause a reaction to the finish. Taylor Desk is not responsible for markings on any surface caused by any writing instrument, as well as sharp or abrasive objects.

DESKS

Double and Single Pedestal Desks are available with a Closed or Open front modesty panel. All pedestals are legal width, file drawers accommodate letter and/or legal size filing. Locks are standard in all desk pedestals, accessed in the kneespace. A center drawer is standard on both double and single pedestal desks. The center drawer front is fully integrated into the desk top design. Single Pedestal Desks feature a storage cabinet in the open corner and should be specified either right or left sitting.



		70
	0	0
	0	

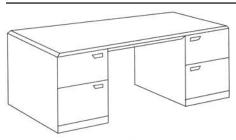
Double Pedestal, open modesty, Box/Box/File drawers on both sides, center drawer.

Model Number	Dimensions	Shipping Weight	List Price
TR3666BBOM	36" x 66" x 30"H.	335 Lbs.	\$4190
TR3672BBOM	36" x 72" x 30"H.	345 Lbs.	4390
TR3678BBOM	36" x 78" x 30"H.	360 Lbs.	4590



Double Pedestal, open modesty, Box/Box/File drawers
on the left, File/File drawers on the right, center drawer.

TR3666BFOM	36" x 66" x 30"H.	335 Lbs.	4190
TR3672BFOM	36" x 72" x 30"H.	345 Lbs.	4390
TR3678BFOM	36" x 78" x 30"H.	360 Lbs.	4590



Double Pedestal, open modesty, File/File drawers on both sides, center drawer.

TR3666FFOM	36" x 66" x 30"H.	335 Lbs.	4190
TR3672FFOM	36" x 72" x 30"H.	345 Lbs.	4390
TR3678FFOM	36" x 78" x 30"H.	360 Lbs.	4590

DESKS	Model Number	Dimensions	Shipping Weight	List Price
	TR3666BBCM	36" x 66" x 30"H.	345 Lbs.	\$4325
	TR3672BBCM	36" x 72" x 30"H.	355 Lbs.	4525
	TR3678BBCM	36" x 78" x 30"H.	370 Lbs.	4725
Double Pedestal, closed modesty, Box/Box/File drawers on both sides, center drawer.				
	TR3666BFCM	36" x 66" x 30"H.	345 Lbs.	4325
	TR3672BFCM	36" x 72" x 30"H.	355 Lbs.	4525
	TR3678BFCM	36" x 78" x 30"H.	370 Lbs.	4725
Double Pedestal, closed modesty, Box/Box/File drawers on the left, File/File drawers on the right, center drawer.				
	TR3666FFCM	36" x 66" x 30"H.	345 Lbs.	4325
	TR3672FFCM	36" x 72" x 30"H.	355 Lbs.	4525
	TR3678FFCM	36" x 78" x 30"H.	370 Lbs.	4725
Double Pedestal, closed modesty, File/File drawers on both				
sides, center drawer.				
	TR2060CT	20" x 60" x 29"H.	100 Lbs.	2025
	TR2072CT	20" x 72" x 29"H.	110 Lbs.	2175

Console Table

DESKS	Model Number	Dimensions	Shipping Weight	List Price
	TR3666SPBOM	36" x 66" x 30"H.	280 Lbs.	\$3625
	TR3672SPBOM	36" x 72" x 30"H.	290 Lbs.	3825
	TR3678SPBOM	36" x 78" x 30"H.	305 Lbs.	4025
ingle Pedestal, open modesty, Box/Box/File drawers, enter drawer. Please specify right or left sitting.				
	TR3666SPFOM	36" x 66" x 30"H.	280 Lbs.	3625
	TR3672SPFOM	36" x 72" x 30"H.	290 Lbs.	3825
	TR3678SPFOM	36" x 78" x 30"H.	305 Lbs.	4025
Single Pedestal, open modesty, File/File drawers, enter drawer. Please specify right or left sitting.				
	TR3666SPBCM	36" x 66" x 30"H.	290 Lbs.	3760
	TR3672SPBCM	36" x 72" x 30"H.	300 Lbs.	3960
	TR3678SPBCM	36" x 78" x 30"H.	320 Lbs.	4225
Single Pedestal, closed modesty, Box/Box/File drawers, center drawer. Please specify right or left sitting.				
	TR3666SPFCM	36" x 66" x 30"H.	290 Lbs.	3760
	TR3672SPFCM	36" x 72" x 30"H.	300 Lbs.	3960
	TR3678SPFCM	36" x 78" x 30"H.	320 Lbs.	4225
Single Pedestal, closed modesty, File/File drawers, center drawer. Please specify right or left sitting.				
	TR3684CD	36" to 44" x 84" x 30"H.	295 Lbs.	3995
	CD-TR	Optional center drawer		295
Conference Desk, free-standing, will accept any return or bridge unit. An optional center drawer is available. Please specify right or left from user side.				

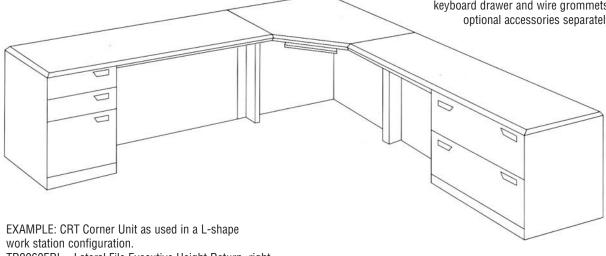
RUN-OFF AND CONFERENCE DESKS	Model Number	Dimensions	Shipping Weight	List Price
	TR3660CD CD-TR	36" to 44" x 60" x 30"H. Optional center drawer	240 Lbs.	\$3425 295
Conference Run-Off Desk, must be used with workwall or credenza. Please specify right or left from user side.				
Single Pedestal Run-Off Desk, open modesty, Box/Box/File drawers, must be used in L-shaped configuration with workwall or credenza. Please specify right or left from user side. Center drawer included.	TR3654RBOM	36" x 54" x 30"H.	160 Lbs.	3225
Single Pedestal Run-Off Desk, open modesty, File/File drawers, must be used in L-shaped configuration with workwall or credenza. Please specify right or left from user side. Center drawer included.	TR3654RFOM	36" x 54" x 30"H.	160 Lbs.	3225
Single Pedestal Run-Off Desk, closed modesty, Box/Box/File drawers, must be used in L-shaped configuration with workwall or credenza. Please specify right or left from user side. Center drawer included.	TR3654RBCM	36" x 54" x 30"H.	170 Lbs.	3350
Single Pedestal Run-Off Desk, closed modesty, File/File drawers, must be used in L-shaped configuration with workwall or credenza. Please specify right or left from user side. Center drawer included.	TR3654RFCM	36" x 54" x 30"H.	170 Lbs.	3350

RETURNS	Model Number	Dimensions	Shipping Weight	List Price
	TR2048ERN	20" x 48" x 30"H.	80 Lbs.	\$2030
	TR2060ERN	20" x 60" x 30"H.	130 Lbs.	2230
	TR2448ERN	24" x 48" x 30"H.	85 Lbs.	2130
	TR2460ERN	24" x 60" x 30"H.	140 Lbs.	2330
Executive Height Return, no drawer pedestal. Please specify right or left sitting.				
	TR2048ERB	20" x 48" x 30"H.	115 Lbs.	2440
	TR2060ERB	20" x 60" x 30"H.	165 Lbs.	2640
	TR2072ERB	20" x 72" x 30"H.	185 Lbs.	2840
	TR2448ERB	24" x 48" x 30"H.	120 Lbs.	2540
	TR2460ERB	24" x 60" x 30"H.	175 Lbs.	2740
	TR2472ERB	24" x 72" x 30"H.	195 Lbs.	2940
Executive Height Return, Box/Box/File drawers. Please specify right or left sitting.				
	TR2048ERF	20" x 48" x 30"H.	115 Lbs.	2440
	TR2060ERF	20" x 60" x 30"H.	165 Lbs.	2640
	TR2072ERF	20" x 72" x 30"H.	185 Lbs.	2840
B	TR2448ERF	24" x 48" x 30"H.	120 Lbs.	2540
	TR2460ERF	24" x 60" x 30"H.	175 Lbs.	2740
	TR2472ERF	24" x 72" x 30"H.	195 Lbs.	2940
Executive Height Return, File/File drawers. Please specify right or left sitting.				
	TR2048ERBB	20" x 48" x 30"H.	150 Lbs.	2850
	TR2060ERBB	20" x 60" x 30"H.	200 Lbs.	3050
	TR2072ERBB	20" x 72" x 30"H.	225 Lbs.	3250
	TR2448ERBB	24" x 48" x 30"H.	155 Lbs.	2950
	TR2460ERBB	24" x 60" x 30"H.	210 Lbs.	3150
	TR2472ERBB	24" x 72" x 30"H.	235 Lbs.	3350
Two Pedestal Executive Height Return, Box/Box/File drawers in both. Please specify right or left sitting.				
	TR2048ERL	20" x 48" x 30"H.	145 Lbs.	2750
	TR2060ERL	20" x 60" x 30"H.	195 Lbs.	2950
	TR2072ERL	20" x 72" x 30"H.	220 Lbs.	3150
	TR2448ERL	24" x 48" x 30"H.	150 Lbs.	2850
	TR2460ERL	24" x 60" x 30"H.	205 Lbs.	3050
Lateral File Executive Height Return, single lateral file, locks	TR2472ERL	24" x 72" x 30"H.	230 Lbs.	3250
included. Please specify right or left sitting.				

CRT CORNER UNIT

The CRT Corner Unit must be used in conjunction with return or bridge units. Standard in executive height, also available in secretarial height. To ensure proper configurations, please include a diagram with order. All the necessary hardware for attachment is included. Will

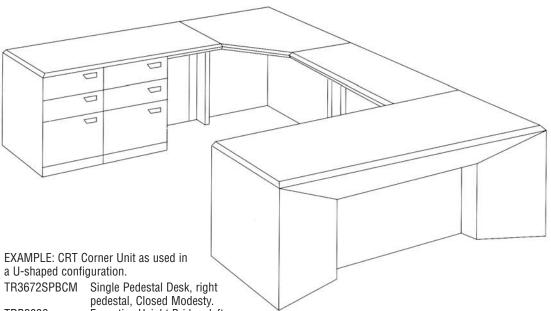
accept optional articulating keyboard tray or pull-out keyboard drawer and wire grommets. Please order optional accessories separately.



TR2060ERL Lateral File Executive Height Return, right.

TR3636CU CRT Corner Unit.

TR2042ERB Executive Height Return Unit, left. AK Articulating Keyboard Tray.



TRB2036 Executive Height Bridge, left.

TR3636CU CRT Corner Unit.

TR2060ERBB Two Pedestal Executive Height Return, left.

I KZUOUEKBB	two Pedestal Executive Height Return, left.	Number	Dimensions	Shipping Weight	Price
		TR3636CU	36" x 36" x 30"H. To accommodate 20" bridge or return units.	100 Lbs.	\$1250
		TR4242CU	42" x 42" x 30"H. To accommodate 24" bridge or return units.	125 Lbs.	1450

CRT Corner Unit, executive height standard, secretarial height is available. Will accommodate bridge or return units only.

BRIDGE UNITS

Bridge Units are used for U-shape configurations to join free-standing single pedestal or conferencing desks and workwalls, credenzas, or CRT corner units. Bridges are standard executive height. Secretarial height, with gallery rail, is also available. For rear units, select Workwall (upper and lower options) or free-standing credenzas from the

following pages. Bridge Units may NOT attach to workwalls or credenzas at a drawer pedestal or hinged door location. Workwalls and freestanding credenzas are available

with kneespace at either end to accept bridge units. To ensure proper configuration and connecting hardware, a diagram should be included when specifying modular arrangements.

EXAMPLE: Bridge Unit as used in an Executive U-shape configuration.

TR3672SPBCM Single Pedestal Desk,

pedestal right, closed modesty. Executive Height Bridge, left.

TRB2048 Executive Height Bridge, left.
TWO Pedestal Credenza, pedestals left.

Model	Dimensions	Shipping	List
Number		Weight	Price
TRB2036	20" x 36" x 30"H.	48 Lbs.	\$950
TRB2042	20" x 42" x 30"H.	52 Lbs.	1050
TRB2048	20" x 48" x 30"H.	55 Lbs.	1150
TRB2442	24" x 42" x 30"H.	53 Lbs.	1095
TRB2448	24" x 48" x 30"H.	60 Lbs.	1195

For non-standard height bridges, refer to the next larger size, then add \$175 to the list price.

20" x 36¹/₂" x 30"H.

120 Lbs.

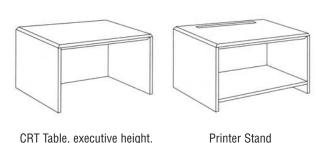
2280

Bridge Unit, full modesty.
Please specify right or left sitting.



Lateral File, accommodates letter or legal size filing, side-by-side or front-to-back, anti-tilt device, locks included.

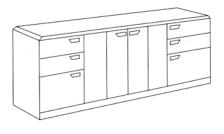




CRT Table			
TR2436CRT	24" x 36" x 30"H.	135 Lbs.	1560
TR3042CRT	30" x 42" x 30"H.	155 Lbs.	1710
Printer Stand			
TR2436PTR	24" x 36" x 30"H.	135 Lbs.	1660
TR3042PTR	30" x 42" x 30"H.	155 Lbs.	1810

TR2036L

CREDENZAS



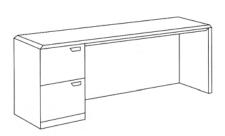
Credenzas are available in a variety of drawer pedestal, storage, and kneespace arrangements. Credenzas feature finished, full back panels. Drawer pedestals are legal-width and file drawers accommodate letter and/or legal size filing. Single and Two Pedestal Credenzas are available with pedestals either right or left facing. Only Single or Two Pedestal Credenzas may be used in conjunction with a bridge unit for U-shape configurations. An optional articulating keyboard tray or pull-out keyboard drawer may be fitted in any credenza kneespace.



Optional locks available at \$70 per pedestal.

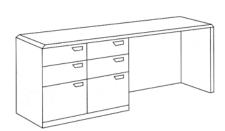
Single Pedestal, Box/Box/File drawers with kneespace. Please specify right or left facing.

Model	Dimensions	Shipping	List
Number		Weight	Price
TR2072SPB	20" x 72" x 30"H.	200 Lbs.	\$2860
TR2078SPB	20" x 78" x 30"H.	220 Lbs.	2960



Single Pedestal, File/File drawers with kneespace. Please specify right or left facing.

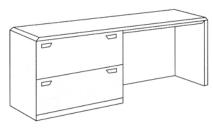
TR2072SPF	20" x 72" x 30"H.	200 Lbs.	2860
TR2078SPF	20" x 78" x 30"H.	220 Lbs.	2960



Two Pedestal, Box/Box/File drawers in both with kneespace. Please specify right or left facing.

 TR2072BBKS
 20" x 72" x 30"H.
 240 Lbs.
 3260

 TR2078BBKS
 20" x 78" x 30"H.
 260 Lbs.
 3360



Lateral File with kneespace, locks included. Please specify right or left facing.

TR2072LKS	20" x 72" x 30"H.	240 Lbs.	3160
TR2078LKS	20" x 78" x 30"H.	260 Lbs.	3260

CREDENZAS	Model Number	Dimensions	Shipping Weight	List Price		
<u></u>		00" 70" 00"				
	TR2072BKSB	20" x 72" x 30"H.	240 Lbs.	\$3260		
	TR2078BKSB	20" x 78" x 30"H.	260 Lbs.	3360		
Center Kneespace, Box/Box/File drawers on each end.						
	TR2072FKSF	20" x 72" x 30"H.	240 Lbs.	3260		
	TR2078FKSF	20" x 78" x 30"H.	260 Lbs.	3360		
Center Kneespace, File/File drawers on each end.						
	TR2072BHDB	20" x 72" x 30"H.	270 Lbs.	3560		
	TR2078BHDB	20" x 78" x 30"H.	290 Lbs.	3660		
Storage, Box/Box/File drawers on each end, center bi-fold door storage with one adjustable shelf.						
	TR2072FHDF	20" x 72" x 30"H.	270 Lbs.	3560		
	TR2078FHDF	20" x 78" x 30"H.	290 Lbs.	3660		
Storage, File/File drawers on each end, center bi-fold door storage with one adjustable shelf.						
	TR2072LL	20" x 72" x 30"H.	270 Lbs.	3650		

Double Lateral File, accommodates letter or legal size filing, side-by-side or front-to-back, anti-tilt device, locks included.

WORKWALLS AND STORAGE UNITS



TR2472BKSB Workwall Lower Unit TR24722H2V Workwall Upper Unit

Workwalls are free-standing units and may be used individually, grouped side-by-side, or combined with Bridges or Run-Off Desks to form modular configurations. All units have finished backs and may stand away from the wall. Workwalls are offered in a wide variety of drawer and storage configurations. Workwalls must be specified by their individual upper and lower configuration model numbers. Lower Units can not be used alone. The overall height is 76". Workwalls are fully assembled at the factory and shipped in two sections. To ensure proper configuration and connecting hardware, a diagram should be included when specifying workwalls and storage units. Acoustical tack panels, task lights, and grommets are available as options.



Optional locks are available at \$70 per pedestal, per pair of hinged doors or single door.



Model Number	Dimensions	Shipping Weight	List Price
TR24724H0V	24" x 72"	190 Lbs.	\$3530
TR24784H0V	24" x 78"	205 Lbs.	3630

Workwall Upper Unit, four overhead hinged door storage.



TR24723H1V	24" x 72"	210 Lbs.	3710
TR24783H1V	24" x 78"	225 I hs	3810

Workwall Upper Unit, three overhead hinged door storage with one full height hinged door storage, one adjustable shelf and one fixed shelf. Please specify right or left facing.



TR24722H2V	24" x 72"	230 Lbs.	3760
TR24782H2V	24" x 78"	245 Lbs.	3860

Workwall Upper Unit, two center overhead hinged door storage with two full height hinged door storage at each end, one adjustable shelf and one fixed shelf.

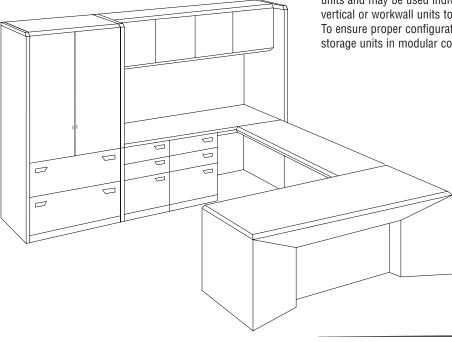
	Model	Dimensions	Shipping	List
WORKWALLS AND STORAGE UNITS	Number	D.III.OIIOIOIIO	Weight	Price
	TR2472B	24" x 72"	210 Lbs.	\$2960
	TR2478B	24" x 78"	230 Lbs.	3060
Workwall Lower Unit, single pedestal, Box/Box/File drawers with kneespace. Please specify right or left facing.				
	TR2472F	24" x 72"	210 Lbs.	2960
	TR2478F	24" x 78"	230 Lbs.	3060
Workwall Lower Unit, single pedestal, File/File drawers with kneespace. Please specify right or left facing.				
	TR2472BBKS	24" x 72"	250 Lbs.	3360
	TR2478BBKS	24" x 78"	270 Lbs.	3460
Workwall Lower Unit, two pedestals, Box/Box/File drawers in both with kneespace. Please specify right or left facing.				
	TR2472LKS	24" x 72"	250 Lbs.	3260
	TR2478LKS	24" x 78"	270 Lbs.	3360
Workwall Lower Unit, lateral file with kneespace, locks included. Please specify right or left facing.				
	TR2472LL	24" x 72"	280 Lbs.	3750

Workwall Lower Unit, double lateral file, accommodates letter or legal size filing, side-by-side or front-to-back, locks included.

WORKWALLS AND STORAGE UNITS	Model Number	Dimensions	Shipping Weight	List Price
	TR2472BKSB	24" x 72"	250 Lbs.	\$3360
	TR2478BKSB	24" x 78"	270 Lbs.	3460
Workwall Lower Unit, center kneespace, Box/Box/File drawers on each end.				
	TR2472FKSF	24" x 72"	250 Lbs.	3360
	TR2478FKSF	24" x 78"	270 Lbs.	3460
Workwall Lower Unit, center kneespace, File/File drawers on each end.				
	TR2472BKSF	24" x 72"	250 Lbs.	3360
	TR2478BKSF	24" x 78"	270 Lbs.	3460
Workwall Lower Unit, center kneespace, Box/Box/File drawers on left and File/File drawers on right.				
	TR2472BHDB	24" x 72"	280 Lbs.	3660
	TR2478BHDB	24" x 78"	300 Lbs.	3760
Workwall Lower Unit, Box/Box/File drawers on each end, center bi-fold door storage with one adjustable shelf.				
	TR2472FHDF TR2478FHDF	24" x 72" 24" x 78"	280 Lbs. 300 Lbs.	3660 3760

Workwall Lower Unit, File/File drawers on each end, center bi-fold door storage with one adjustable shelf.

STORAGE UNITS



Hinged door Wardrobe and Lateral File Storage Units are free-standing units and may be used individually or grouped side-by-side with other vertical or workwall units to form a multitude of storage configurations. To ensure proper configuration, please include a diagram when specifying storage units in modular configurations.

EXAMPLE: Lateral File Storage Unit as used in a U-shape configuration, left facing.

TR3672SPBCM Single Pedestal

Desk, closed modesty, right pedestal.

TRB2048 Bridge Unit, left.
TR2472BBKS Workwall Lower Unit

with two Box/Box/File pedestals on left, kneespace right.

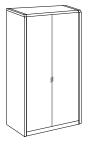
TR24724HOV Workwall Upper Unit

with 4 hinged doors over open

worksurface.
TR2435L Lateral File Storage Unit,

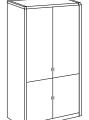
left.

Model Number	Dimensions	Shipping Weight	List Price	
TR2435W	24" y 35" y 76"H	260 l hs	\$4100	



Wardrobe Storage Unit

Wardrobe Storage Unit, side-by-side storage, clothes pole in left section, four adjustable shelves in right section. One full width, fixed hat shelf.



Media and A/V Storage Unit

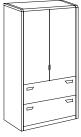
TR2435AV

24" x 35" x 76"H.

295 Lbs.

4800

Media and A/V Storage Unit, upper section includes retractable hinged doors, VCR and monitor spaces, and wire access grommets. Lower storage section includes one adjustable shelf behind hinged doors.



Lateral File Storage Unit

TR2435L 24" x 35" x 76"H.

285 Lbs.

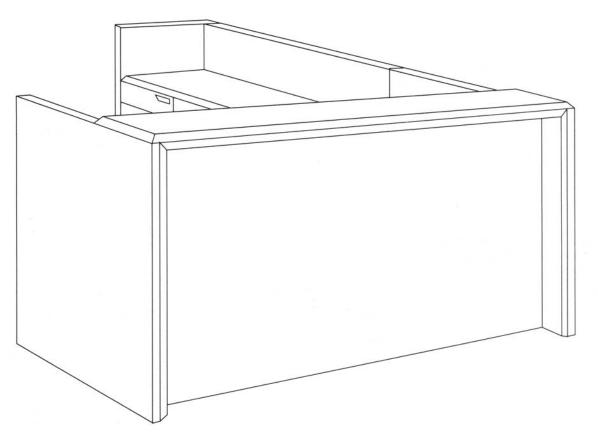
4500

Lateral File Storage Unit, upper storage section includes two adjustable shelves and one fixed shelf behind hinged doors. Two lateral file drawers, locks included, accommodates letter or legal size filing, side-by-side or front-to-back.

Model Number	Dimensions	Shipping	List
		Weight	Price
TR36WM	16 ¹ / ₂ " x 36" x 20"H.	120 Lbs.	\$1420
TR72WM	16¹/₂" x 72" x 20"H.	240 Lbs.	2750
strip.			
TR4848VPB	48" x 49 ¹ / ₂ "	140 Lbs.	2500
TRBC30	15" x 36 ¹ / ₂ " x 30"H.	100 Lbs.	1000
TRBC43	15" x 36 ¹ / ₂ " x 43 ¹ / ₂ "H.	120 Lbs.	1500
TRBC76	15" x 36 ¹ / ₂ " x 76"H.	200 Lbs.	2100
	TRBC30 TRBC43	TRBC30 15" x 36 ¹ / ₂ " x 30"H. TRBC43 15" x 36 ¹ / ₂ " x 43 ¹ / ₂ "H.	TRBC30 15" x 361/2" x 431/2"H. 120 Lbs.

RECEPTION STATION

The Reception Station is enclosed by 42" high panels and features a 15" D transaction shelf and recessed front modesty panel. The desk is standard with File/File pedestal and includes locks. The return is standard executive height and includes Box/Box/File drawer. Available with right or left return. For custom Reception Station requirements please contact our Customer Service Department.



Model Numbe	Dimensions r	Shipping Weight	List Price
TR6672	Desk: 36" x 72" x 42"H. 30"H. Worksurface 15"D. Transaction Shelf Return: 24" x 48" x 42"H. 30"H. Worksurface	700 Lbs.	\$8695

Reception Station, center drawer included, Please specify right or left sitting.

CONFERENCE TABLES

Square Conference Table, double-bevel top detail.

Model	Dimensions	Shipping	List
Number		Weight	Price
TRC48SQ	48" x 48" 54" x 54"	134 Lbs.	\$2650
TRC54SQ	60" x 60"	184 Lbs.	2800
TRC60SQ		209 Lbs.	2950

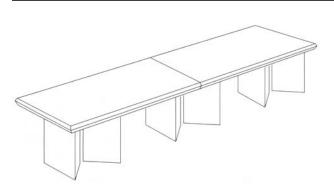
For non-standard sizes, refer to the next larger size then add \$250 to the list price.

4		
	7	

Rectangular Conference Table, double-bevel top detail.

TRC96RT	48" x 96"	260 Lbs.	5195
TRC120RT	48" x 120"	298 Lbs.	6050

For non-standard sizes, refer to the next larger size then add \$250 to the list price.



Rectangular Conference Table, double-bevel top detail.

TRC144RT	48" x 144"	392 Lbs.	7795
TRC168RT	48" x 168"	486 Lbs.	8650
TRC192RT	48" x 192"	520 Lbs.	10450
TRC240RT	48" x 240"	590 Lbs.	12195

For non-standard sizes, refer to the next larger size then add \$250 to the list price.

OCCASIONAL TABLES

Coffee Table

Triax Occasional Tables are designed to address the contemporary office environment. They are constructed in Anigre´ veneer and each table top and solid Maple leg carry the signature Triax beveled edge.

	Model Number	Dimensions	Shipping Weight	List Price
	TRT2424	24" x 24" x 22"H.	31 Lbs.	\$750
	TRT3030	30" x 30" x 22"H.	40 Lbs. Shipped K.D.	825
Corner Table				
	TRT1830	18" x 30" x 22"H.	29 Lbs. Shipped K.D.	725
End Table				
	TRT1842	18" x 42" x 16"H.	38 Lbs. Shipped K.D.	775